## INSTRUCTIONS:

Complete the table below noting the complete scope of work. The numbering system can be used to reference locations of proposed work on the plan. Use the code information on the back of this sheet to verify that your proposed construction meets code requirements. If you need assistance see our "WINDOW REPLACEMENT - SAMPLE PLAN" handout or a permit technician.

WINDOW TYPES	÷:
--------------	----

Casement (CAS) Single Hung (SH) Double Hung (DH) Slider Slider (SLDR)

Slider XOX

Fixed

(XOX)

(FIX)













## MORKSHEET

ADDRESS: PERMIT#:\_

	EXISTI WINDO SIZE &	DM	NEM MINDOM SIZE & TYPE	WINDOW AREA	U-Factor 0.30 Max.	SHGC 0.23 Max.	LOCATION (ROOM)	SAFETY GLAZING (Yes/No)	MINDOM
A	PellA LE	serve	window		0.30	0.23	OFFICE		
B	1				0.30	0.23	OFFICE		
0					0.30	0.23	Kitchen		
P					0.30	0.23	Kitchen		
E					0.30	0.23	Kitchen		
F					0.30	0.23	Mitchen		
6					0.30	0.23	Living		
(+)		0.0			0.30	0.23	Living		
1					0.30	0.23	Living		
<u></u>					0.30	0.23	Living		
K					0.30	0.23	Living		
(L)	PeunI	MPERVI	A Window		0.30	0.23	Bes (		
M	ſ				0.30	0.23	BED 1		
N					0.30	0.23	BAth 2	*	
0					0.30	0.23	BATh Z		
P	7				0.30	0.23	Ben 3		

Submission of this form is not a guarantee that the above stated windows will meet the code requirements. The building inspector at time of inspection will verify the windows installed meet code requirements.

I acknowledge and will meet the above requirements for windows egress per Section 1030 of the CA Bldg Code and Section 310 of the CA Residential Building Code and all other code requirements.

Applicant.	Signature:
Applicant	Jighawi e:

BUILDING A

Date:\_\_\_\_\_



MINDOM	County of Ventura
	January 8, 2024

Cultural Heritage Board Meeting
Item 9a

Exhibit 2 Proposed Window Schedule, Specifications, and Product Information

Steve Newman

1/1/20 Date

Deputy Building Official: Date

Date: 12/29/19 | Sheet 3 of 5 B251

## INSTRUCTIONS:

Complete the table below noting the complete scope of work. The numbering system can be used to reference locations of proposed work on the plan. Use the code information on the back of this sheet to verify that your proposed construction meets code requirements. If you need assistance see our "WINDOW REPLACEMENT - SAMPLE PLAN" handout or a permit technician.

WINDOW TYPES:

Casement (CAS)

Single Hung (SH)

Double Hung (DH)

Slider Slider (SLDR)

Slider XOX

Fixed

(XOX)

(FIX)













WORKSHEET

361 South F. Street Oxnand 93000 PERMIT#: ADDRESS:\_

	EXISTING WINDOW SIZE & TYPE	NEM WINDOW SIZE & TYPE	WINDOW AREA	U-Factor 0.30 Max.	5HGC 0.23 Max.	LOCATION (ROOM)	SAFETY GLAZING (Yes/No)	MINDOM
A	3º X45 DH	3 2 × 4 5 DH	13.5	0.30	0.23	OFFICE	NO	No
B	3 × 4 × DH	3 × 4 9 DH	13.5	0.30	0.23	OFFICE	No	μo
0	30 ×4 & DH	30 x4 9 DH	135	0.30	0.23	Kitchen	No	NO
<b>(D)</b>	15×45 DH	1º ×4º DH	6.0	0.30	0.23	KI+Chen	yes	NO
E	4º x 4º Fix	49 × 49 Fix	18.4	0.30	0.23	Kitchen	yes	No
F	16×45 DH	16×46 DH	6.0	0.30	0.23	Kitchen	yes	No
6	20 x 46 DH	2" x 4 6 DH	9.2	0.30	0.23	Living	No	No
H	50 × 45 Fix	50 x 40 Fix	23.0	0.30	0.23	Living	No	No
	20 × 40 DH	2º x 4º DH	9,2	0.30	0.23	Living	NO	No
<b>1</b>	2 X 3 DH	26 x 34 DH	7.5	0.30	0.23	Living	NV	No
K	2 × 3 = DH	24 x 30 DH	7.5	0.30	0.23	Living	No	No
	20 x 40 DH	Z × 4 4 DH	11.5	0.30	0.23	Bed 1	No	Yes
M	26 × 45 DH	2 1/2 DH	11.5	0.30	0.23	Pen 1	NO	YES
N	15 × 35 DH	16 x 3° DH	4.5	0.30	0.23	BATh 2	No	No
0	18 x 30 DH	16 × 3° DH	4,5	0.30	0.23	BAth 2	No	NO
P	24×45 DH	24 × 46 DH	11.5	0.30	0.23	Be02	No	yes

Total Square Footage of Window Area 174:5

Submission of this form is not a guarantee that the above stated windows will meet the code requirements. The building inspector at time of inspection will verify the windows installed meet code requirements.

I acknowledge and will meet the above requirements for windows egress per Section 1030 of the CA Bldg Code and Section 310 of the CA Residential Building Code and all other code requirements.

Applicant Signature:

Date: 11-20-23



# EMENT WORKSHE

P FOR THE HOMEOWNER BUILDING AND ENGINEERING

Deputy Building Official: Date Date: 12/29/19 | Sheet 3 of 5 | B251

## INSTRUCTIONS:

Complete the table below noting the complete scope of work. The numbering system can be used to reference locations of proposed work on the plan. Use the code information on the back of this sheet to verify that your proposed construction meets code requirements. If you need assistance see our "WINDOW REPLACEMENT - SAMPLE PLAN" handout or a permit technician.

## **WINDOW TYPES:**

Casement (CAS)

Single Hung (SH)

Double Hung (DH)

Slider

Slider (SLDR) Slider XOX

Fixed

(XOX)

(FIX)





## WORKSHEET

ADDDEGG

DEDMITH

	ADDRESS:		PERMIT#:			_		
	EXISTING WINDOW SIZE & TYPE	NEW WINDOW SIZE & TYPE	WINDOW AREA	U-Factor 0.30 Max.	5HGC 0.23 Max.	LOCATION (ROOM)	SAFETY GLAZING (Yes/No)	EGRESS WINDOW (Yes/No)
<b>Q</b>	18x 30 DH	18x 30 Fix	3.75	0.30	0.23	OFFICE	NO	NO
B				0.30	0.23			
0				0.30	0.23			
D				0.30	0.23			
E				0.30	0.23			
F				0.30	0.23			
6				0.30	0.23			
$\bigcirc$				0.30	0.23			
				0.30	0.23			
				0.30	0.23			
K				0.30	0.23			
(L)				0.30	0.23			
M				0.30	0.23			
N				0.30	0.23			
0				0.30	0.23			
P				0.30	0.23			

Total Square Footage of Window Area 174,5

Submission of this form is not a guarantee that the above stated windows will meet the code requirements. The building inspector at time of inspection will verify the windows installed meet code requirements.

I acknowledge and will meet the above requirements for windows egress per Section 1030 of the CA Bldg Code and Section 310 of the CA Residential Building Code and all other code requirements.

Applicant Signature:

Date: 11-20-23

# ACEMENT WORKSHEE

OXNARD

\_P FOR THE HOMEOWNER BUILDING AND ENGINEERING

Steve Newman Deputy Building Official:

1/1/20 Date

Date: 12/29/19

Sheet 3 of 5 B251

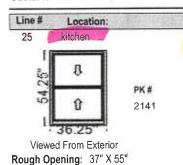
oryes

Customer: Rick Hoehn

Project Name: Rick Hoehn - 361 S F St., Oxnard, CA, US 93030

Attributes

Quote Number: 17187393



Pella® Reserve, Traditional, Double Hung, 36.25 X 54.25, Spice Red

Qty

1: Traditional, Non-Standard SizeNon-Standard Size Double Hung, Equal

Frame Size: 36 1/4 X 54 1/4

General Information: Standard, Luxury, Clad, Pine, 5", 3 11/16" Exterior Color / Finish: Painted, Standard Enduraciad, Spice Red

Interior Color / Finish: Bright White Paint Interior Sash / Panel: Ogee, Ogee, Standard, Sash Lugs

Glass: Insulated Dual Low-E SunDefense™ Low-E Insulating Glass Argon Non High Altitude

Hardware Options: Cam-Action Lock, White, No Window Opening Control Device, No Limited Opening Hardware, Order Sash Lift, No Integrated Sensor

Screen: Full Screen, Standard EnduraClad, Spice Red, Standard, InView™

Performance Information: U-Factor 0.28, SHGC 0.21, VLT 0.49, CPD PEL-N-232-01189-00001, Performance Class CW, PG 50, Calculated Positive DP Rating 50, Calculated Negative DP Rating 50, Calculated Negative DP Rating 50, Year Rated 08|11, Clear Opening Width 32.875, Clear Opening Height 22.687, Clear Opening Area 5.17941, Egress Does not meet typical United States egress, but may comply with local code requirements

Grille: No Grille.

Wrapping Information: No Exterior Trim, 4 3/16", 5 1/2", Standard Four Sided Jamb Extension, Factory Applied, Pella Recommended Clearance, Perimeter Length = 181"

Attributes

QUOMATLAXM010055 - Interior Prefinished Stops - LF
INSTARLAXR030005 - Pocket-Retrofit Install - LF
OHOMATI AXM020052 - Exterior Prefinished Stops - LF

# 30 kitchen PK# 2141 Viewed From Exterior Rough Opening: 19" X 55"

# Pella® Reserve, Traditional, Double Hung, 18.25 X 54.25, Spice Red

Qty

1: Traditional, Non-Standard SizeNon-Standard Size Double Hung, Equal

Frame Size: 18 1/4 X 54 1/4

General Information: Standard, Luxury, Clad, Pine, 5", 3 11/16" Exterior Color / Finish: Painted, Standard Enduraciad, Spice Red

Interior Color / Finish: Bright White Paint Interior Sash / Panel: Ogee, Ogee, Standard, Sash Lugs

Glass: Insulated Dual Tempered Low-E SunDefense™ Low-E Insulating Glass Argon Non High Altitude

Hardware Options: Cam-Action Lock, White, No Window Opening Control Device, No Limited Opening Hardware, Order Sash Lift, No Integrated Sensor

Screen: Full Screen, Standard EnduraClad, Spice Red, Standard, InView™

Performance Information: U-Factor 0.28, SHGC 0.21, VLT 0.48, CPD PEL-N-232-01193-00001, Performance Class CW, PG 50, Calculated Positive DP Rating 50, Calculated Negative DP Rating 50, Year Rated 08|11, Clear Opening Width 14.875, Clear Opening Height 22.687, Clear Opening Area 2.343536, Egress Does not meet typical United States egress, but may comply with local code requirements

Grille: No Grille,

Wrapping Information: No Exterior Trim, 4 3/16", 5 1/2", Standard Four Sided Jamb Extension, Factory Applied, Pella Recommended Clearance, Perimeter Length = 145".

INSTARLAXR030005 - Pocket-Retrofit Install - LF

Qty 13

Qty

16

Project Name: Rick Hoehn - 361 S F St., Oxnard, CA, US 93030

Attributes

Qty 13

QUOMATLAXM010055 - Interior Prefinished Stops - LF
QUOMATLAXM020052 - Exterior Prefinished Stops - LF

Qty 13

35 kitchen

PK#
2141

Viewed From Exterior

Rough Opening: 49" X 55"

Pella® Reserve, Traditional, Sash Set, Fixed, 48.25 X 54.25, Spice Red

Qty 1

Quote Number: 17187393

1: Traditional, Non-Standard SizeNon-Standard Size Fixed Sash Set

Frame Size: 48 1/4 X 54 1/4

General Information: Standard, Clad, Pine, 5", 3 11/16"

Exterior Color / Finish: Painted, Standard Enduraclad, Spice Red

Interior Color / Finish: Bright White Paint Interior

Sash / Panel: Ogee, Ogee, Standard

Glass: Insulated Dual Tempered Low-E SunDefense™ Low-E Insulating Glass Argon Non High Altitude

Performance Information: U-Factor 0.28, SHGC 0.19, VLT 0.42, CPD PEL-N-1-59318-00001, Performance Class CW, PG 50, Calculated Positive DP

Rating 50, Calculated Negative DP Rating 50, Year Rated 11

Grille: ILT, No Custom Grille, 2", Top Row(0W0H), Ogee, Ogee

Wrapping Information: No Exterior Trim, 4 3/16", 5 1/2", Standard Four Sided Jamb Extension, Factory Applied, Pella Recommended Clearance, Perimeter Length = 205"

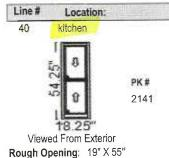
INSTARLAXR030005 - Pocket-Retrofit Install - LF
QUOMATLAXM010055 - Interior Prefinished Stops - LF

Qty 18

Qty 18

QUOMATLAXM020052 - Exterior Prefinished Stops - LF

os - LF Attributes



Pella® Reserve, Traditional, Double Hung, 18.25 X 54.25, Spice Red

Qty 1

1: Traditional, Non-Standard SizeNon-Standard Size Double Hung, Equal

Frame Size: 18 1/4 X 54 1/4

General Information: Standard, Luxury, Clad, Pine, 5", 3 11/16" Exterior Color / Finish: Painted, Standard Enduraclad, Spice Red

Interior Color / Finish: Bright White Paint Interior Sash / Panel: Ogee, Ogee, Standard, Sash Lugs

Glass: Insulated Dual Tempered Low-E SunDefense™ Low-E Insulating Glass Argon Non High Altitude

Hardware Options: Cam-Action Lock, White, No Window Opening Control Device, No Limited Opening Hardware, Order Sash Lift, No Integrated Sensor

Screen: Full Screen, Standard EnduraClad, Spice Red, Standard, InView™

Performance Information: U-Factor 0.28, SHGC 0.21, VLT 0.48, CPD PEL-N-232-01193-00001, Performance Class CW, PG 50, Calculated Positive DP Rating 50, Calculated Negative DP Rating 50, Year Rated 08|11, Clear Opening Width 14.875, Clear Opening Height 22.687, Clear Opening Area 2.343536, Egress Does not meet typical United States egress, but may comply with local code requirements

Grille: No Grille

Wrapping Information: No Exterior Trim, 4 3/16", 5 1/2", Standard Four Sided Jamb Extension, Factory Applied, Pella Recommended Clearance, Perimeter Lendth = 145".

INSTARLAXR030005 - Pocket-Retrofit Install - LF

Qty 13

For more information regarding the finishing, maintenance, service and warranty of all Pella® products, visit the Pella® website at www.pella.com
Printed on 8/20/2023

Detailed Proposal

Page 4

Project Name: Rick Hoehn - 361 S F St., Oxnard, CA, US 93030

Attributes

QUOMATLAXM010055 - Interior Prefinished Stops - LF

13 Qty

QUOMATLAXM020052 - Exterior Prefinished Stops - LF

13 Qty

Line#	Location:	A HOUSE
45	office	
25" -	Û	
54	Û	PK# 2141
ij	36.25	

Viewed From Exterior Rough Opening: 37" X 55"



# Pella® Reserve, Traditional, Double Hung, 36.25 X 54.25, Spice Red

Quote Number: 17187393

1: Traditional, Non-Standard SizeNon-Standard Size Double Hung, Equal

Frame Size: 36 1/4 X 54 1/4

General Information: Standard, Luxury, Clad, Pine, 5", 3 11/16" Exterior Color / Finish: Painted, Standard Enduraclad, Spice Red

Interior Color / Finish: Bright White Paint Interior Sash / Panel: Ogee, Ogee, Standard, Sash Lugs

Glass: Insulated Dual Low-E SunDefense™ Low-E Insulating Glass Argon Non High Altitude

Hardware Options: Cam-Action Lock, White, No Window Opening Control Device, No Limited Opening Hardware, Order Sash Lift, No Integrated Sensor

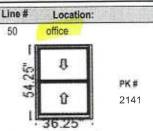
Screen: Full Screen, Standard EnduraClad, Spice Red, Standard, InView™

Performance Information: U-Factor 0.28, SHGC 0.21, VLT 0.49, CPD PEL-N-232-01189-00001, Performance Class CW, PG 50, Calculated Positive DP Rating 50, Calculated Negative DP Rating 50, Year Rated 08|11, Clear Opening Width 32.875, Clear Opening Height 22.687, Clear Opening Area 5,17941, Egress Does not meet typical United States egress, but may comply with local code requirements

Wrapping Information: No Exterior Trim, 4 3/16", 5 1/2", Standard Four Sided Jamb Extension, Factory Applied, Pella Recommended Clearance, Perimeter Length = 181".

INSTARLAXR030005 - Pocket-Retrofit Install - LF	Qty	16
QUOMATLAXM010055 - Interior Prefinished Stops - LF	Qty	16
QUOMATLAXM020052 - Exterior Prefinished Stops - LF	Qty	16

Attributes



Viewed From Exterior Rough Opening: 37" X 55"



# Pella® Reserve, Traditional, Double Hung, 36.25 X 54.25, Spice Red

Qty

1: Traditional, Non-Standard SizeNon-Standard Size Double Hung, Equal

Frame Size: 36 1/4 X 54 1/4

General Information: Standard, Luxury, Clad, Pine, 5", 3 11/16" Exterior Color / Finish: Painted, Standard Enduraclad, Spice Red

Interior Color / Finish: Bright White Paint Interior Sash / Panel: Ogee, Ogee, Standard, Sash Lugs

Glass: Insulated Dual Low-E SunDefense™ Low-E Insulating Glass Argon Non High Altitude

Hardware Options: Cam-Action Lock, White, No Window Opening Control Device, No Limited Opening Hardware, Order Sash Lift, No Integrated Sensor

Screen: Full Screen, Standard EnduraClad, Spice Red, Standard, InView<sup>TM</sup>

Performance Information: U-Factor 0.28, SHGC 0.21, VLT 0.49, CPD PEL-N-232-01189-00001, Performance Class CW, PG 50, Calculated Positive DP Rating 50, Calculated Negative DP Rating 50, Year Rated 08|11, Clear Opening Width 32.875, Clear Opening Height 22.687, Clear Opening Area 5.17941, Egress Does not meet typical United States egress, but may comply with local code requirements

Grille: No Grille. Wrapping Information: No Exterior Trim, 4 3/16", 5 1/2", Standard Four Sided Jamb Extension, Factory Applied, Pella Recommended Clearance, Perimeter Length = 181".

Attributes

INSTARLAXR030005 - Pocket-Retrofit Install - LF QUOMATLAXM010055 - Interior Prefinished Stops - LF QUOMATLAXM020052 - Exterior Prefinished Stops - LF

16 Qty 16

# Line# Location: 60 living PK# 2141 Viewed From Exterior Rough Opening: 25" X 55"



# Pella® Reserve, Traditional, Double Hung, 24.25 X 54.25, Spice Red

Qty

1: Traditional, Non-Standard SizeNon-Standard Size Double Hung, Equal

Frame Size: 24 1/4 X 54 1/4

General Information: Standard, Luxury, Clad, Pine, 5", 3 11/16" Exterior Color / Finish: Painted, Standard Enduraclad, Spice Red

Interior Color / Finish: Bright White Paint Interior Sash / Panel: Ogee, Ogee, Standard, Sash Lugs

Glass: Insulated Dual Low-E SunDefense™ Low-E Insulating Glass Argon Non High Altitude

Hardware Options: Cam-Action Lock, White, No Window Opening Control Device, No Limited Opening Hardware, Order Sash Lift, No Integrated Sensor

Screen: Full Screen, Standard EnduraClad, Spice Red, Standard, InView™

Performance Information: U-Factor 0.28, SHGC 0.21, VLT 0.49, CPD PEL-N-232-01189-00001, Performance Class CW, PG 50, Calculated Positive DP Rating 50, Calculated Negative DP Rating 50, Year Rated 08|11, Clear Opening Width 20.875, Clear Opening Height 22.687, Clear Opening Area 3.288827, Egress Does not meet typical United States egress, but may comply with local code requirements

Grille: No Grille,

Wrapping Information: No Exterior Trim, 4 3/16", 5 1/2", Standard Four Sided Jamb Extension, Factory Applied, Pella Recommended Clearance, Perimeter Length = 157".

INSTARLAXR030005 - Pocket-Retrofit Install - LF

Qty

Order Number: 711WLF103 Quote Number: 17187393 Project Name: Rick Hoehn - 361 S F St., Oxnard, CA, US 93030 Customer: Rick Hoehn Qty QUOMATLAXM010055 - Interior Prefinished Stops - LF Qty QUOMATLAXM020052 - Exterior Prefinished Stops - LF **Attributes** Line# Location: 65 living Pella® Reserve, , Traditional Sash Set, Fixed, 60.25 X 54.25, Spice Red 1: Non-Standard SizeNon-Standard Size Fixed Sash Set Frame Size: 60 1/4 X 54 1/4 PK# General Information: Standard, Clad, Pine, 5", 3 11/16" 2145 Exterior Color / Finish: Painted, Standard Enduraclad, Spice Red Interior Color / Finish: Bright White Paint Interior Sash / Panel: Ogee, Ogee, Standard Glass: Insulated Dual Low-E AdvancedComfort Low-E Insulating Glass Argon Non High Altitude Viewed From Exterior Performance Information: U-Factor 0.26, SHGC 0.24, VLT 0.44, CPD PEL-N-1-59398-00001, Performance Class CW, PG 50, Calculated Positive DP Rating 50, Calculated Negative DP Rating 50, Year Rated 11 Grille: ILT, No Custom Grille, 2", Top Row(0W0H), Ogee, Ogee Wrapping Information: No Exterior Trim. 4 3/16", 5 1/2", Standard Four Sided Jamb Extension, Factory Applied, Pella Recommended Clearance, Perimeter Length = 229". Frame Size: 60.25" X 54.25" QUOMATLAXM010055 - Interior Prefinished Stops - LF Qty QUOMATLAXM020052 - Exterior Prefinished Stops - LF 20 Qty INSTARLAXR030005 - Pocket-Retrofit Install - LF **Attributes** Line# Location: Qty Pella® Reserve. , Traditional Double Hung, 24.25 X 54.25, Spice Red 70 living 1: Non-Standard SizeNon-Standard Size Double Hung, Equal PK# Frame Size: 24 1/4 X 54 1/4 General Information: Standard, Luxury, Clad, Pine, 5", 3 11/16" 2145 Exterior Color / Finish: Painted, Standard Enduraclad, Spice Red Interior Color / Finish: Bright White Paint Interior Sash / Panel: Ogee, Ogee, Standard, Sash Lugs Glass: Insulated Dual Low-E AdvancedComfort Low-E Insulating Glass Argon Non High Altitude Hardware Options: Cam-Action Lock, White, No Window Opening Control Device, No Limited Opening Hardware, Order Sash Lift, No Integrated Sensor Viewed From Exterior Screen: Full Screen, Standard EnduraClad, Spice Red, Standard, InView™ Performance Information: U-Factor 0.25, SHGC 0.28, VLT 0.52, CPD PEL-N-232-01165-00001, Performance Class CW, PG 50, Calculated Positive DP Rating 50, Calculated Negative DP Rating 50, Year Rated 08/11, Clear Opening Width 20.875, Clear Opening Height 22.687, Clear Opening Area 3.288827, Egress Does not meet typical United States egress, but may comply with local code requirements Wrapping Information: No Exterior Trim, 4 3/16", 5 1/2", Standard Four Sided Jamb Extension, Factory Applied, Pella Recommended Clearance, Perimeter Length = 157" Frame Size: 24.25" X 54.25" QUOMATLAXM020052 - Exterior Prefinished Stops - LF

For more information regarding the finishing, maintenance, service and warranty of all Pella® products, visit the Pella® website at www.pella.com Page Contract - Detailed

Printed on 11/21/2023

Project Name: Rick Hoehn - 361 S F St., Oxnard, CA, US 93030

Attributes

Qty 14

QUOMATLAXM010055 - Interior Prefinished Stops - LF QUOMATLAXM020052 - Exterior Prefinished Stops - LF

Qty 14

71 living

B

PK#
2141

Viewed From Exterior Rough Opening: 29 - 3/4" X 34 - 3/4"

# Pella® Reserve, Traditional, Double Hung, 29 X 34, Spice Red

Qty

Quote Number: 17187393

1: Traditional, Non-Standard SizeNon-Standard Size Double Hung, Equal

Frame Size: 29 X 34

General Information: Standard, Luxury, Clad, Pine, 5", 3 11/16" Exterior Color / Finish: Painted, Standard Enduraclad, Spice Red

Interior Color / Finish: Bright White Paint Interior Sash / Panel: Ogee, Ogee, Standard, Sash Lugs

Glass: Insulated Dual Low-E SunDefense™ Low-E Insulating Glass Argon Non High Altitude

Hardware Options: Cam-Action Lock, White, No Window Opening Control Device, No Limited Opening Hardware, Order Sash Lift, No Integrated Sensor

Screen: Full Screen, Standard EnduraClad, Spice Red, Standard, InView™

Performance Information: U-Factor 0.28, SHGC 0.21, VLT 0.49, CPD PEL-N-232-01189-00001, Performance Class CW, PG 50, Calculated Positive DP Rating 50, Calculated Negative DP Rating 50, Year Rated 08|11, Clear Opening Width 25.625, Clear Opening Height 12.562, Clear Opening Area 2.235425, Egress Does not meet typical United States egress, but may comply with local code requirements

Grille: No Grille,

Wrapping Information: No Exterior Trim, 4 3/16", 5 1/2", Standard Four Sided Jamb Extension, Factory Applied, Pella Recommended Clearance, Perimeter Length = 126".



INSTARLAXR030005 - Pocket-Retrofit Install - LF

QUOMATLAXM010055 - Interior Prefinished Stops - LF

QUOMATLAXM020052 - Exterior Prefinished Stops - LF

Qty

Project Name: Rick Hoehn - 361 S F St., Oxnard, CA, US 93030

Attributes

Quote Number: 17187393

# Line# Location: 72 living 34 PK# 2141 Viewed From Exterior

Rough Opening: 29 - 3/4" X 34 - 3/4"



# Pella® Reserve, Traditional, Double Hung, 29 X 34, Spice Red

Qty

1: Traditional, Non-Standard SizeNon-Standard Size Double Hung, Equal

Frame Size: 29 X 34

General Information: Standard, Luxury, Clad, Pine, 5", 3 11/16" Exterior Color / Finish: Painted, Standard Enduraclad, Spice Red

Interior Color / Finish: Bright White Paint Interior Sash / Panel: Ogee, Ogee, Standard, Sash Lugs

Glass: Insulated Dual Low-E SunDefense™ Low-E Insulating Glass Argon Non High Altitude

Hardware Options: Cam-Action Lock, White, No Window Opening Control Device, No Limited Opening Hardware, Order Sash Lift, No Integrated Sensor

Screen: Full Screen, Standard EnduraClad, Spice Red, Standard, InView™

Performance Information: U-Factor 0.28, SHGC 0.21, VLT 0.49, CPD PEL-N-232-01189-00001, Performance Class CW, PG 50, Calculated Positive DP Rating 50, Calculated Negative DP Rating 50, Year Rated 08|11, Clear Opening Width 25.625, Clear Opening Height 12.562, Clear Opening Area 2.235425, Egress Does not meet typical United States egress, but may comply with local code requirements

Grille: No Grille,

Wrapping Information: No Exterior Trim, 4 3/16", 5 1/2", Standard Four Sided Jamb Extension, Factory Applied, Pella Recommended Clearance, Perimeter Length = 126".

Attributes

INSTARLAXR030005 - Pocket-Retrofit Install - LF QUOMATLAXM010055 - Interior Prefinished Stops - LF QUOMATLAXM020052 - Exterior Prefinished Stops - LF

Qty

# Line# Location: 90 bathroom 2 PK# 2141 Viewed From Exterior Rough Opening: 18" X 54"

# Impervia, Double Hung, 17.5 X 53.5, White

Qty

1: 1854 Double Hung, Equal Frame Size: 17 1/2 X 53 1/2

General Information: Standard, Duracast®, Block, No Foam Insulated, 3", 1 11/16"

Exterior Color / Finish: White Interior Color / Finish: White

Glass: Insulated Obscure Low-E Obscure SunDefense™ Low-E Insulating Glass Argon Non High Altitude

Hardware Options: Cam-Action Lock, White

Screen: Full Screen, inView™

Performance Information: U-Factor 0.30, SHGC 0.21, VLT 0.48, CPD PEL-N-126-01269-00002, Performance Class LC, PG 30, Calculated Positive DP Rating 30, Calculated Negative DP Rating 30, Year Rated 08|11, Clear Opening Width 13,375, Clear Opening Height 23, Clear Opening Area 2,136285,

Egress Does not meet typical United States egress, but may comply with local code requirements

Wrapping Information: No Exterior Trim, Pella Recommended Clearance, Perimeter Length = 142".

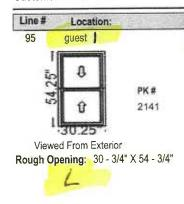
Obscure Glass Style: Pattern62(Standard)

12 INSTARLAXR030005 - Pocket-Retrofit Install - LF QUOMATLAXM010055 - Interior Prefinished Stops - LF Qty 12 QUOMATLAXM020052 - Exterior Prefinished Stops - LF Qty

Project Name: Rick Hoehn - 361 S F St., Oxnard, CA, US 93030

Attributes

Quote Number: 17187393



# Impervia, Double Hung, 30.25 X 54.25, White

Qty

1: Non-Standard SizeNon-Standard Size Double Hung, Equal

Frame Size: 30 1/4 X 54 1/4

General Information: Standard, Duracast®, Nail Fin, Foam Insulated, 3", 1 5/16", 1 11/16"

Exterior Color / Finish: White Interior Color / Finish: White

Glass: Insulated Low-E SunDefense™ Low-E Insulating Glass Argon Non High Altitude

Hardware Options: Cam-Action Lock, White

Screen: Full Screen, InView™

Performance Information: U-Factor 0.28, SHGC 0.21, VLT 0.49, CPD PEL-N-126-01037-00004, Performance Class LC, PG 30, Calculated Positive DP Rating 30, Calculated Negative DP Rating 30, Year Rated 08|11, Clear Opening Width 26.125, Clear Opening Height 23.375, Clear Opening Area 4.240777,

Attributes

Egress Does not meet typical United States egress, but may comply with local code requirements

Grille: No Grille.

Wrapping Information: No Exterior Trim, Pella Recommended Clearance, Perimeter Length = 169".

INSTARLAXR030005 - Pocket-Retrofit Install - LF	Qty	15
QUOMATLAXM010055 - Interior Prefinished Stops - LF	Qty	15
QUOMATLAXM020052 - Exterior Prefinished Stops - LF	Qty	15

# Line# Location: guest 100 PK# 2141 Viewed From Exterior

Rough Opening: 30 - 3/4" X 54 - 3/4"

# Impervia, Double Hung, 30.25 X 54.25, White

Qty

1: Non-Standard SizeNon-Standard Size Double Hung, Equal

Frame Size: 30 1/4 X 54 1/4

General Information: Standard, Duracast®, Nall Fin, Foam Insulated, 3", 1 5/16", 1 11/16"

Exterior Color / Finish: White Interior Color / Finish: White

Glass: Insulated Low-E SunDefense™ Low-E Insulating Glass Argon Non High Altitude

Hardware Options: Cam-Action Lock, White

Screen: Full Screen, InView™

Performance Information: U-Factor 0.28, SHGC 0.21, VLT 0.49, CPD PEL-N-126-01037-00004, Performance Class LC, PG 30, Calculated Positive DP Rating 30, Calculated Negative DP Rating 30, Year Rated 08|11, Clear Opening Width 26.125, Clear Opening Height 23.375, Clear Opening Area 4.240777,

Egress Does not meet typical United States egress, but may comply with local code requirements

Wrapping Information: No Exterior Trim, Pella Recommended Clearance, Perimeter Length = 169".



INSTARLAXR030005 - Pocket-Retrofit Install - LF QUOMATLAXM010055 - Interior Prefinished Stops - LF QUOMATLAXM020052 - Exterior Prefinished Stops - LF

Qty

#### Attributes Line# Location: Qty 105 bathroom; 3 Impervia, Double Hung, 17.5 X 36.25, White 1: Non-Standard SizeNon-Standard Size Double Hung, Equal Frame Size: 17 1/2 X 36 1/4 General Information: Standard, Duracast®, Block, No Foam Insulated, 3", 1 11/16" 2141 Exterior Color / Finish: White Interior Color / Finish: White Glass: Insulated Obscure Low-E Obscure SunDefense™ Low-E Insulating Glass Argon Non High Altitude Viewed From Exterior Hardware Options: Cam-Action Lock, White Screen: Full Screen, InView™ Rough Opening: 18" X 36.75" Performance Information: U-Factor 0.30, SHGC 0.21, VLT 0.48, CPD PEL-N-126-01269-00002, Performance Class LC, PG 30, Calculated Positive DP Rating 30, Calculated Negative DP Rating 30, Year Rated 08|11, Clear Opening Width 13.375, Clear Opening Height 14.375, Clear Opening Area 1.335178, Egress Does not meet typical United States egress, but may comply with local code requirements Wrapping Information: No Exterior Trim, Pella Recommended Clearance, Perimeter Length = 108" Obscure Glass Style: Pattern62(Standard) Qty 10 QUOMATLAXM020052 - Exterior Prefinished Stops - LF

Line# Location: bathroom 110 PK# 2141

Viewed From Exterior Rough Opening: 18" X 36.75"



# Impervia, Double Hung, 17.5 X 36.25, White

INSTARLAXR030005 - Pocket-Retrofit Install - LF

1: Non-Standard SizeNon-Standard Size Double Hung, Equal

QUOMATLAXM010055 - Interior Prefinished Stops - LF

Frame Size: 17 1/2 X 36 1/4

General Information: Standard, Duracast®, Block, No Foam Insulated, 3", 1 11/16"

Exterior Color / Finish: White Interior Color / Finish: White

Glass: Insulated Obscure Low-E Obscure SunDefense™ Low-E Insulating Glass Argon Non High Altitude

Hardware Options: Cam-Action Lock, White

Screen: Full Screen, InView™

Performance Information: U-Factor 0.30, SHGC 0.21, VLT 0.48, CPD PEL-N-126-01269-00002, Performance Class LC, PG 30, Calculated Positive DP Rating 30, Calculated Negative DP Rating 30, Year Rated 08|11, Clear Opening Width 13.375, Clear Opening Height 14.375, Clear Opening Area 1.335178,

Attributes

10

10

Qty

Qty

Egress Does not meet typical United States egress, but may comply with local code requirements

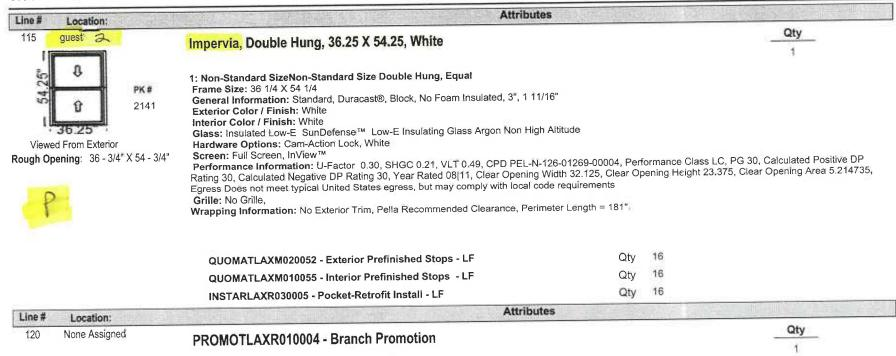
Wrapping Information: No Exterior Trim, Pella Recommended Clearance, Perimeter Length = 108".

Obscure Glass Style: Pattern62(Standard)

QUOMATLAXM020052 - Exterior Prefinished Stops - LF Qty 10 QUOMATLAXM010055 - Interior Prefinished Stops - LF INSTARLAXR030005 - Pocket-Retrofit Install - LF Qty

Project Name: Rick Hoehn - 361 S F St., Oxnard, CA, US 93030

Quote Number: 17187393





#### WHY CHOOSE WOOD?

Get the beauty and warmth of natural wood, our most customizable designs and exceptional energy efficiency. All Pella wood products are made with high-quality wood, metal and manufacturing processes, regardless of product line.

#### **EXCLUSIVE WOOD PROTECTION**

Pella's exclusive EnduraGuard® wood protection is applied after the pieces have been cut and milled, but prior to final assembly, providing advanced protection against the elements.

#### DESIGNED FOR LONG-LASTING DURABILITY

Intentional jamb-on-sill design helps seal the end grain of the wood and elevates it off the rough opening, reducing the potential to absorb moisture. For added strength and durability, our three-way corner joints are made up of mortise-and-tenon, metal fasteners and commercial adhesive.

#### QUALITY EXTERIOR AND INTERIOR FINISHES

Extruded aluminum-clad exteriors feature through-stile construction for exceptional durability and EnduraClad® finishes that resist fading and chalking. Interiors can be factory pre-finished to save time. Our prefinish is applied prior to final assembly and kiln-cured for a quality aesthetic.



#### THE BEST LIMITED LIFETIME WARRANTY FOR WOOD WINDOWS AND PATIO DOORS'

You can be confident in your investment. At Pella, we are committed to designing and building wood products with exceptional quality and durability. This is supported by:

ENDURAGUARD \* WOOD PROTECTION Advanced protection for wood against the effects of moisture, decay, stains from mold and mildew – as well as termits damage.

EXTERIOR ALUMINUM CLADDING
Exceptionally durable aluminum cladding
with EnduraClad\* exterior finish helps protect
windows and patio doors for years.

INSULATING GLASS SEAL

A long-lasting insulating glass seal provices a clear view and exceptional energy efficiency.

Based on comparing written limited warranties of leading national wood window and wood pario door brands. See written limited warranty for details,









#### EVERY DETAIL MATTERS

Created for those who refuse to settle for anything less than extraordinary, Pella Reserve - Traditional products provide unparalleled historical detailing. From authentic hardware and a disappearing screen to sash lugs that allow tilting, we've thought of every detail.





AVAILABLE IN THESE WINDOW AND PATIO DOOR STYLES







Bay or Bow Window









Curve-Top



















Special shapes also available,

# WHY CHOOSE PELLA® RESERVE™ - TRADITIONAL?

Revel in the authenticity and bring your design vision to life. Exuding the tenets of traditional designs, Pella Reserve - Traditional products provide historical elements with uncompromised attention to detail.

#### HISTORIC PUTTY PROFILE

Further your aesthetic with the putty profile, recreated with historically accurate angles providing meaningful depth and a realistic shadow. Pella Reserve products offer the industry's deepest sash dimensions for a richer and more dramatic aesthetic for your project.

#### THROUGH-STILE CONSTRUCTION

Essential to the tradition of window making, butt joinery and through-stile construction create authentic proportions and emulate historic window design.

#### INTEGRAL LIGHT TECHNOLOGY®

Pella's Integral Light Technology helps capture the look of true-divided-light without sacrificing energy efficiency.

#### AUTHENTIC HARDWARE

Complement your project with historically authentic spoon-lock window hardware. Our Antiek casement window hardware is inspired by period furniture to deliver authentic, traditional style. Add charm to patio doors with premium hardware created in collaboration with Baldwin'.

This one





Single-Hung Window











#### **COLORS & FINISHES**

#### Wood Types

Choose the wood species that best complements your project's interior.

# Custom solutions:











Prefinished Pine Interior Colors

When you select pine, we can prefinish in your choice of a variety of paints and stains. Unfinished or primed and ready-to-paint are also available.



#### Extruded Aluminum-Clad **Exterior Colors**

Custom colors are also availab e.

Our low-maintenance EnduraClad® exterior finish resists chalking and fading. Take durability further with EnduraClad Plus protective finish, which meets the industry's highest exterior coating standard to defend against chalking and fading."



#### WINDOW HARDWARE

#### Classic Collection

Get a timeless look with authentic styles in classic finishes.



Crank



Champagne





Oil-Rubbed Bronze





Essential Collection

Select from popular designs and finishes to suit every style.















#### PATIO DOOR HARDWARE

#### Classic Collection

Choose timeless pieces, created in collaboration with Baldwin® Hardware, for a look that will never go out of style.

#### BALDWIN











Multi-Slide Patio Door Handle<sup>1, 2</sup>







Essential Collection

Elevate your style and transform your home with elegant selections.



Door Handle

Hinged & Bifold Patio Door Handle





Sliding Patio Door Handle

















Additional hardware collections available. See your local Pella sales rep for more options.

<sup>\*</sup> Endura Clad Plus protective linish is not available with all colors. See your local Pella sales representative for availability.

Flush multi-slide handle is a Pela exclusive design.
 Flush multi-slide handle is not available in Champagne.

#### GRILLES

Choose the look of true divided light, or make cleaning easier by selecting grilles-between-the-glass.



Putty Glaze Integral Light Technology's with Ogee Interior's 5/8", 7/8" 1-1/4" or 2"



Aluminum Grilles-Between-the-Glass<sup>2</sup> 3/4"



Ogee Integral Light Technology<sup>81</sup> 7/8", 1-1/4" or 2"

Grilles-Between-the-Glass Interior Colors:2











**GLASS** 

#### InsulShield\* Low-E Glass<sup>3</sup>



Advanced Low-E insulating dual- or triple-pane glass with argon<sup>4</sup>



AdvancedComfort Low-E insulating dual-pane glass with argon



NaturalSun Low-E insulating dual- or triple-pane glass with argon<sup>4</sup>



SunDefense™Low-E insulating dual- or triple-pane glass with argon⁴

Additional **Glass Options** 



Laminated (non-impact-resistant)<sup>3,6</sup>, tinted<sup>3,5</sup> or obscure<sup>3,5</sup> glass also availab e on select products



STC (Scund Transmission Class)-improved dual-pane sound control glass<sup>4,7</sup>



#### ADDED PEACE OF MIND

Integrated Security Sensors

Choose optional, built-in security sensors powered by Insynctive\* technology so you can monitor windows and coors while at home or away with the Pella Insynctive App.\* Learn more at connectpella.com.

















# THE BEST LIMITED LIFETIME WARRANTY FOR WOOD WINDOWS AND PATIO DOORS\*

Pella wood products are backed by the best limited lifetime warranty for wood windows and patio doors."

A ten-year limited warranty for Baldwin hardware is included. See written limited warranty for details, including exceptions and limitations, at pella.com/warranty.

NOTE: Product specifications may change without notice.

Actual colors may vary from those shown and products may vary slightly from illustrations and photos.

WANT TO LEARN MORE? CALL US AT 833-44-PELLA OR VISIT PELLA.COM

\* Based on comparing written limited warrasties of leading national wood window and wood pato door brands. See Pella written Limited Warranty for details, including exceptions and limitations at neila complexity or contact Pella Circtumer Service at 9.77, 473, 5537



Connect with Pella

ALUMINUM-CLAD WOOD WINDOWS & PATIO DOORS

EXQUISITELY
DESIGNED
WINDOWS AND
DOORS WITH
UNPARALLELED
HISTORICAL
DETAILING.



#### WHY YOU CAN TRUST PELLA

At Pella, we don't just create windows and doors. We innovate with purpose, design with passion, build with integrity and deliver with pride.

# RATED #1 BY HOMEOWNERS FOR INNOVATION<sup>1</sup>

We are continually striving to improve what we do and how we do it.

That drive has earned us 150 patents and counting for amazing innovations.

In 1925 we opened our doors with the patented Rolscreen' retractable screen, a time-tested innovation that is still one of our most desired features today.

# RATED #1 BY HOMEOWNERS FOR HIGHEST QUALITY

We make products specifically for you with meticulous care and attention.

Our wood craftsmen have been honing their skills, on average, for over

14 years — that's longer than it takes for most to earn their PhD. And it doesn't stop there. Our product designs are tested beyond industry standards, so you can trust them to perform. Door designs are tested to 100,000 open and close cycles, and double-hung and casement window designs are tested at least 6,000 times.

# THE BEST LIMITED LIFETIME WARRANTY FOR WOOD WINDOWS AND PATIO DOORS<sup>2</sup>

You can feel confident in your investment, We pride ourselves on providing exceptional quality, exceeding expectations and going beyond requirements. That's why we stand behind all of our wood windows and patio doors with a limited lifetime warranty.<sup>3</sup>

\*Sudy of homeowner perceptions of leading national brands. Sudy commissioned by Pills, 2021.
\*Based on comparing within Emiliar de warnels of letting nations wood widow and wood paids or or brands. Fee within Initiale, warnelses for complete details, including exceptions and limitations, at pella, comverantly, or contact, Pilla Customer Service.
See written limited veramine for complete details, including exceptions and limitations, at pella, comverantly, or contact Pilla Customer Service.

#### **Colors & Finishes**

#### Frame Colors

Pella\* Impervia\* windows and patio doors feature a low-maintenance, durable powder-coat paint finish. Our long-lasting powder-coat finish resists chipping and fading so you never need to paint or refinish.

Solid-Color:

White









Dual-Color1:



#### **Glass & Additional Energy Efficiency Upgrades**

InsulShield\* Low-E Glass<sup>2</sup>







AdvancedComfort Low-E insulating dual-pane glass with argon



NaturalSun Low-E insulating dual- or triple-pane glass with argon



SunDefense™ Low-E nsulating dual-or triple-pane glass with argor

Additional Glass Options







Tempered



Laminated (non-impact-resistant)<sup>3</sup>, tinted<sup>4</sup> or obscure glass



STC (Sound Transmission Class) dual-pane sound



Triple Pane<sup>6</sup>

Foam Insulation Options

Optional foam-insulated frame and sash are available to increase energy efficiency.

#### Grilles

Grilles

Grilles are color-matched to the window or patio door interior and exterior frame color.



Grilles-Between the-Glass



Grille Patterns

In addition to the patterns shown here, custom grille patterns are available?



6-Lte Prairie









Traditional

Available study 2023.

\*\*Optional Burgs in Student one Final safeg glass available with or without argon on select products.

\*\*For beat senformance, the laminated glass may be in the interior or exterior pane of the resulating glass, depending on the product.

\*\*Available with Advanced Love Einstlating glass with argon with bronce, gar or green six on select products.


\*\*Sound control glass consists of discriming also strictions (grant/filmore Smrth) argon.

#### Hardware

#### Casement & Awning

Select from two window hardware options for casement and awning windows. The revolutionary, patent-pending, Easy-Slide Operator allows you to simply slice to open, without the effort of cranking. Precision venting technology allows you to open your window exactly where you want. And its sleek design provides an undisrupted look. Or select the fold-away crank, that folds neatly away, against the window frame. Neither solution will interfere with roomside window treatments.





Additional Finish': Satin Nickel

Sliding, Single-Hung & Double-Hung

Pella's cam-action locks pull the sashes against the weatherstripping on single-hung, double-hung and sliding windows for a tighter seal.



Cam-Action Lock



Sliding Patio Door Handle and Secure Vent Lock

Elevate your style and transform your home with a timeless, easy-to-operate sliding patio door handle. A secure vent lock comes standard and provides added safety and security for your home. It withstands 500 pounds of opening force in the vent lock position.

Color-Matched Finishes:









Additional Finish':



#### Blinds-Between-the-Glass

Blinds-Betweenthe-Glass

Add privacy and comfort to your home with blinds-between-the-glass for your sliding patio door. Located between panes of glass, blinds are protected from dust, damage and little hands.



'Satin Nickel finish not available on Easy-Slide Operator window hardware or Secure Vent Lock on sliding patio doors.

Available on direct set, awning and casement windows and siding patio doors. Not available with

Pavailable on direct set, awing an acasement wholevs and signing parto coors, not available with
Advanced/Confort Lew-Eighst.
 I ppasannace of exterior grills color may vary depending on the Low-Einsulating glass selection.
 Population on direct set windows only.
 Grille patterns offered may rary by product. See specific product information for availability.

# Superior strength and durability.

Our proprietary fiberglass is superior in strength to wood, vinyl, aluminum, wood/plastic composites and other fiberglass materials! On average, Pella's fiberglass is 100x more impact resistant than Andersen Fibrex, a material made of plastic and wood fibers?

## Revolutionary hardware solution.

Open your casement and awning windows with one simple motion using the revolutionary Easy-Slide Operator. The slim, sleek design:

- Simply slides to open, without the effort of cranking
- Features precision venting technology to open your window exactly where you want it
- Provides a modern aesthetic paired with a comfort grip for easy use and smooth operation

# **Durable three-way corner joints.**

For added strength, durability and reliable water performance, Pella Impervia products are secured with corner locks, metal fasteners and injected with sealant.

## Larger designs.

The superior strength of Pella's fiberglass allows you to combine standard and special sized windows together to create larger, unique combinations made just for your remodel or new construction project. Sliding patio doors are also available in larger sizes, with up to three panels and 9' and 10' heights?

Pela's proprietary fiberg ass material has displayed superior strangth overwood, vinyl, aluminum, wood/plastic composites, and other fiberglass materials used by leading rational brands in tendle and 3-point bend lests performed in accordance with ASTM De38 and D790.

testing standards. Impact testing performance based on testing 7 samples of each material using ASTM DZ56, Method A.

Strongest. Innovative. Tough-as-nails. Pella<sup>®</sup> Impervia<sup>®</sup>.

# **Energy-efficient options.**

Energy-efficient dual- and triple-pane glass options with argon help slow the transfer of heat, keeping your home more comfortable year-round - even in the scorching heat of the summer or the cold of the winter. Insulating foam inside the frame is also available for increased energy efficiency.

# Outstanding performance.

Provide outstanding resistance to water, wind and outside noises - while increasing energy efficiency, security and ease of operation.

......

# Durable powder-coat finish.

Our long-lasting powder-coat finish resists chipping, chalking, and fading and keeps these timeless style windows and patio doors looking great. Available in popular colors, including Black.



# When it comes to having it all, Pella<sup>®</sup> Impervia<sup>®</sup> is an **overachiever.**

Combine the extreme durability of our proprietary, fiberglass material with the beauty and energy efficiency you expect from Pella.

## Unmatched strength & lasting durability.

Pella Impervia windows and patio doors are ready to handle virtually anything life throws at them. Made from our proprietary fiberglass, the strongest material available for windows and patio doors, these products are engineered for lasting durability. With a durable powder-coat finish, your Pella Impervia windows and patio doors never need to be painted or refinished.

## Sleek, timeless style.

Create a timeless design that will stand the test of time. Versatile design elements combined with sleek profiles and clean lines deliver a timeless style. Pella Impervia windows and patio doors feature an up-to-date color palette, including Black, and grilles-between-the-glass to achieve the look and feel you desire.

## Proven performance.

Pella Impervia products are engineered for the rigorous performance requirements of a commercial building so you can trust them to perform in your home? Suitable for all climates, our fiberglass windows and patio doors help you create a comfortable home year-round. Pella Impervia offers energy-efficient options that will meet or exceed ENERGY STAR® guidelines in all 50 states. Optional foam insulation and triple-pane glass further improves energy and sound performance. And with the highest performing low-profile sill, our sliding patio doors have a clean, minimalistic look without compromising performance.

## Available in these window and patio door styles:



Pella's proprietant liberglass material has diplayed superior strength over weod, viayl, aluminum, wooc/plastic composites, and other fiberglass material price of the control of the composite of the composite of the control of the r strength over wood, vixyl, aluminum, wood/plastic composites, and other fiberglass materials used by leading national brands in tensile and 3-point bend

# Engineered to last, and last and last.

The benefits of the strongest material for windows and patio doors go beyond just strength! Pella's exclusive fiberglass will never rot or corrode and resists dents, bends and breaks – and the list goes on.

# Rot- and corrosion-free.

Our extremely durable fiberglass will never rot or corrode and is naturally resistant to water and bugs.

# One of the best insulating materials.

Our fiberglass products act as a natural insulator from the outside elements for minimal heat and cold transfer.

# Take the heat (and subzero cold).

Tested from -40°F to 180°F, our fiberglass is engineered to withstand the most extreme heat and cold. It will not warp in extreme heat or become brittle in subzero cold?



### The confidence of a strong warranty.

Pella\* Impervia\* products are backed by one of the strongest warranties in the business

See written limited warranty for details, including exceptions and limitations, at pella.com/warranty.

# Long-term operation.

Our fiberglass has virtually the same expansion and contraction as the glass, almost none. This helps reduce the risk for seal failure and provides long-term stability for dependable operation.

# Resists air and water infiltration.

Engineered for the rigorous performance requirements of a commercial building, Pella Impervia products provide outstanding resistance to water, wind and outside noises.

# No painting or refinishing.

With a heavy-duty, powder-coat finish, Pella fiberglass windows and patio doors resist chipping, chalking and fading – so you never need to paint or refinish





# A Trusted Leader **Since 1925**

At Pella, we don't just create windows and doors. We innovate with purpose, design with passion, build with integrity and deliver with pride.

# Rated #1

by homeowners for innovation<sup>2</sup>

Our drive to give our customers better solutions, improve what we do and how we do it has earned us more than 150 patents on groundbreaking innovations. Our innovations have helped change the window industry and have even set new standards for hardware. Like the revolutionary, patent-pending Easy-Slide Operator hardware for casement and awning windows, which allows you to simply slide to open and close without the effort of cranking.

## Rated #1

by homeowners for highest quality<sup>2</sup>

We sweat the details so you don't have to, delivering products created specifically for you. We tried to count the number of quality checks that we do in a typical hour, but we had to stop at 7,502 to get back to work. At Pella, just meeting a standard isn't enough. That's why we test beyond requirements and set a new standard to ensure quality windows and doors that are built to last.

# One of the strongest

limited lifetime warranties

You can feel confident in your investment. We pride ourselves on providing exceptional quality, exceeding expectations and going beyond requirements. That's why we stand behind all of our Pella Impervia windows and patio doors with a limited lifetime warranty.3

Pella's proprietary f berglass material has dispayed superior strength over wood, viny, aluminum, wood/plastic composites, and other fiberglass materials used by bedring national brands in rendle and 3-point bend tests performed in accordance with ASTM XSB and DYP9 setting standards. Subdy of honeowers preceptions of feading rational brands. Subdy commissioned by Pella, 2021. See written [midwarrates for complete details, including exceptions and limitations, at pella com/warranty, or contact Pella

#### Screens'

Flat Screen

 $In View \c^mscreens come standard and let in 14\% more light and are 8\% more open for improved airflow compared to conventional "iberglass screens?"$ 



InView<sup>TM</sup>

Warning: Screen will not stop child or pet from falling out of window or door. Keep child or pet away from open window or door.

Improved airflow is based on calculated screen cloth openness. Screen cloth transmittance was measured using an integrated sphere spectrophotometer.



NOTE: Product specifications may change without notice.

Actual colors may vary from those shown and products may vary slightly from illustrations and photos.

WANT TO LEARN MORE? CALL US AT 833-44-PELLA OR VISIT PELLA.COM





